


# Service Plan Purchase Guide Product Documentation



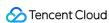


### Copyright Notice

©2013-2024 Tencent Cloud. All rights reserved.

Copyright in this document is exclusively owned by Tencent Cloud. You must not reproduce, modify, copy or distribute in any way, in whole or in part, the contents of this document without Tencent Cloud's the prior written consent.

Trademark Notice



All trademarks associated with Tencent Cloud and its services are owned by Tencent Cloud Computing (Beijing) Company Limited and its affiliated companies. Trademarks of third parties referred to in this document are owned by their respective proprietors.

### Service Statement

This document is intended to provide users with general information about Tencent Cloud's products and services only and does not form part of Tencent Cloud's terms and conditions. Tencent Cloud's products or services are subject to change. Specific products and services and the standards applicable to them are exclusively provided for in Tencent Cloud's applicable terms and conditions.



## **Contents**

Purchase Guide

Billing Overview

Service Price

Purchase Instructions



# Purchase Guide Billing Overview

Last updated: 2023-09-14 16:25:31

Tencent Cloud supports a usage-based billing model for support plans, where the service fees are calculated based on the usage of cloud service resources. Cloud service resource usage refers to the total amount spent by users on Tencent Cloud services within a certain period, including services such as servers, cloud storage, network bandwidth, and databases. However, it does not include support plans, professional services. The billing calculation does not differentiate between cash payments, credit payments, or voucher payments; all forms of payment are included in the calculation. During settlement, the billing tiers are determined based on the usage of cloud services, with lower rates applied for higher usage levels.

For specific pricing details, please contact your business manager.

### **Documentation**

Service Price

**Purchase Instructions** 



# Service Price

Last updated: 2023-09-14 16:25:31

Tencent Cloud Support Plans are billed on a monthly basis, with the support service fees calculated based on the usage of cloud service resources. During the settlement, the billing tiers are determined by the usage of cloud services, with lower rates applied for higher usage levels.

The Basic level of Tencent Cloud Support Plan is provided for free, while the other levels are charged based on a tiered fee structure determined by the consumption amount of cloud services.

Plans	Basic	Developer	Business	Enterprise
Pricing (per month)	Free	Higher fees will apply:  1. Starting at \$19.99  2. 10% of monthly Tencent Cloud usage for the first \$0-\$200. 3% of monthly Tencent Cloud usage over \$200.	Higher fees will apply:  1. Starting at \$70  2. 10% of monthly Tencent Cloud usage for the first \$0– \$700. 7% of monthly Tencent Cloud usage from \$700–\$5,600. 5% of monthly Tencent Cloud usage from \$5,600– \$17,500. 3% of monthly Tencent Cloud usage over \$17,500.	Higher fees will apply:  1. Starting at \$8,000  2. 10% of monthly Tencent Cloud usage for the first \$0- \$80,000. 7% of monthly Tencent Cloud usage from \$80,000-\$260,000. 5% of monthly Tencent Cloud usage from \$260,000-\$500,000. 3% of monthly Tencent Cloud usage over \$500,000.

### Note:

Service fees are charged in natural months

### Note:

Tencent Cloud may adjust its price list and charging methods at its discretion. Please refer to the latest information published on the Tencent Cloud service website for accurate details.



# Purchase Instructions

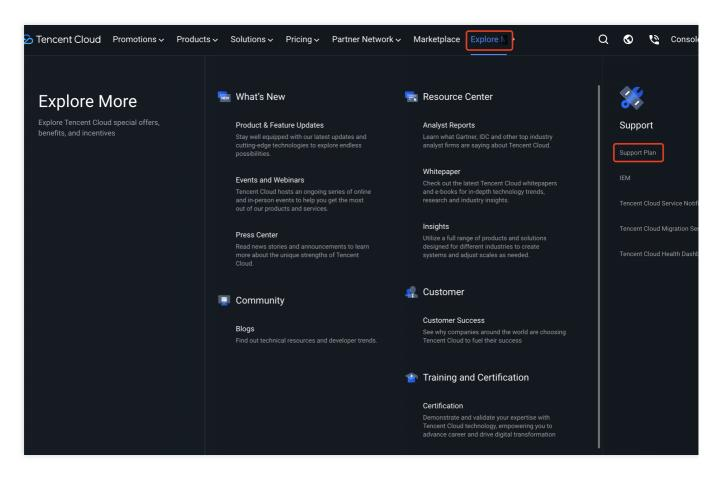
Last updated: 2024-06-24 16:21:21

This document introduces how to purchase a Tencent Cloud service plan.

### 1. Purchase Method

### **Purchase via the Official Website**

1. On the Tencent Cloud official website page, click **Explore More** on the top of the page, and select **Support Plan** under **Support**, as shown below:

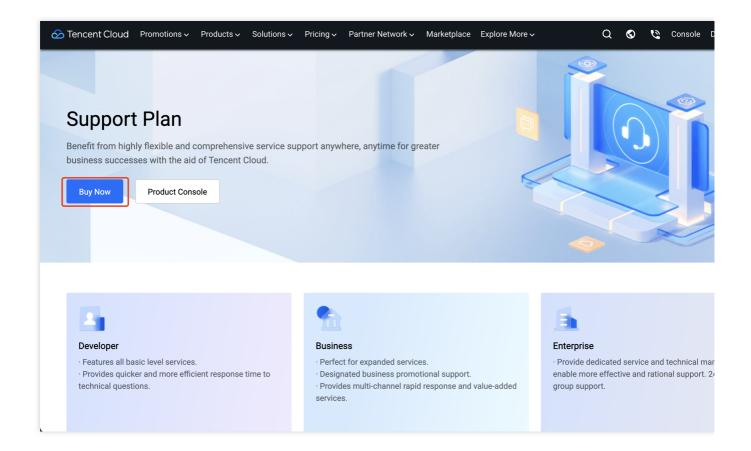


2. After entering the service plan product introduction page, click **Buy Now** to make a purchase.

### **Purchase via the Product Introduction Page**

You can also click Support Plan to enter the product introduction page for purchase.

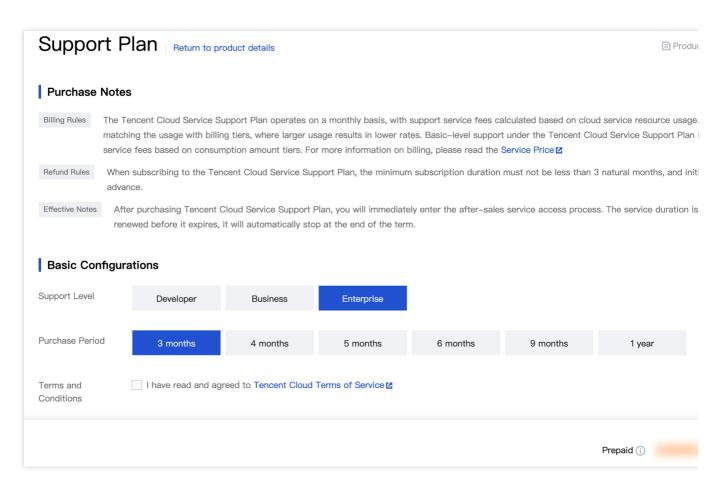




# 2. Purchase Page Introduction

On the purchase page, you can perform the following operations:





Click Return to Product Details to go back to the service plan introduction page.

Click Product Documentation to learn about the detailed service content, billing rules, and other information of the service plan.

Click Pricing to enter the billing details page.

Click **Product Console** to view the service plan's service duration and service details.

# 3. Choosing a Configuration and Making a Purchase

- 1. In Basic Configuration on the purchase page, select the service level and duration you need.
- 2. Click **Buy Now** to enter the purchase confirmation page.
- 3. You can enjoy the service after the payment is finished.