


# Cloud Block Storage User Guide Product Documentation



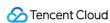


#### Copyright Notice

©2013-2024 Tencent Cloud. All rights reserved.

Copyright in this document is exclusively owned by Tencent Cloud. You must not reproduce, modify, copy or distribute in any way, in whole or in part, the contents of this document without Tencent Cloud's the prior written consent.

Trademark Notice



All trademarks associated with Tencent Cloud and its services are owned by Tencent Cloud Computing (Beijing) Company Limited and its affiliated companies. Trademarks of third parties referred to in this document are owned by their respective proprietors.

#### Service Statement

This document is intended to provide users with general information about Tencent Cloud's products and services only and does not form part of Tencent Cloud's terms and conditions. Tencent Cloud's products or services are subject to change. Specific products and services and the standards applicable to them are exclusively provided for in Tencent Cloud's applicable terms and conditions.



# **User Guide**

Last updated: 2023-12-20 16:39:22

### 1. Basic of CBS

Overview
Product Strengths
Cloud Disk Types
Use Cases
Use Limits

## 2. CBS Billing Modes

Tencent Cloud CBS supports the **monthly subscription** and **pay-as-you-go** billing modes. You need to understand the two billing modes to select an optimal billing solution. For more information, see **Billing Overview**.

# 3. Snapshots

Snapshots are convenient and efficient data protection methods. We recommend that you create snapshots for cloud disks before major business changes. If a business change fails, snapshots can be used to quickly restore the data. For more information, see Snapshot Overview.

# 4. Getting Started

#### 4.1 Registration and authentication

Before using Tencent Cloud CBS, sign up for a Tencent Cloud account and complete identity verification.

#### 4.2 Creating cloud disks

After registration and identity verification, you can select a cloud disk type, capacity, billing mode, retention period, automatic renewal, and expiration or in arrears protection based on the requirements of the availability zone where your CVM is located to create cloud disks. For more information, see Creating Cloud Disks.

#### 4.3 Using cloud disks



After you create cloud disks, you need to mount separately purchased cloud disks to CVMs in the same availability zone and initialize the cloud disks. For more information, see the following documents:

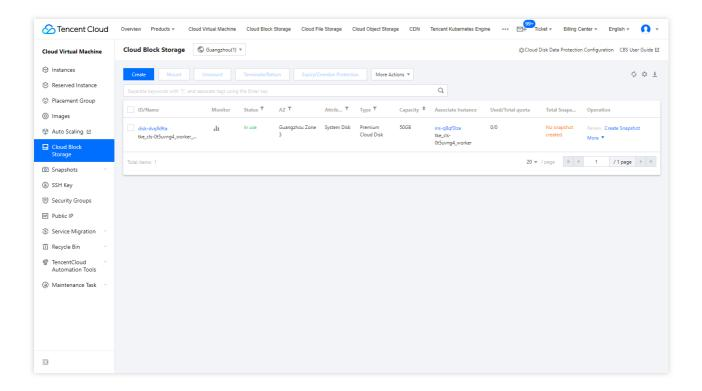
**Mounting Cloud Disks** 

**Initializing Cloud Disks** 

#### 4.4 Creating snapshots (optional)

After you create cloud disks, you can use snapshots to manually or periodically back up important business data to prevent data loss or damage caused by maloperations, attacks, viruses, or others. For more information, see Creating Snapshots and Scheduled Snapshot.

## 5. Console



## 6. Overview of Console Features

Features	Reference
Create cloud disks using different methods	Creating Cloud Disks
Mount a cloud disk to a CVM in the same availability zone and set automatic cloud disk mounting	Mounting Cloud Disks



Initialize cloud disks based on actual requirements	Initialization Scenarios
Expand cloud disks to add storage space	Cloud Disk Expansion Scenarios
Unmount cloud disks and mount them to other CVMs	Unmounting Cloud Disks
Terminate or return a cloud disk	Terminating cloud disks
Create the snapshot of a cloud disk at a specific time point to save the cloud disk data at that time	Creating Snapshots
Use a scheduled snapshot policy to flexibly back up data	Scheduled Snapshots
Delete unnecessary snapshots	Deleting Snapshots
Rollback a cloud disk by using a snapshot, so as to restore the data at the snapshot creation time	Rolling Back by Using Snapshots

## 7. FAQs

#### **Usage of CBS**

What are the applicable scenarios for different types of cloud disks?

How can I view cloud disk details?

Can one cloud disk be accessed by CVMs?

Why is the separate cloud disk I created released along with my instance?

Can I change the type of the cloud disk after purchase?

Can I partition my system disk?

#### **Snapshot FAQs**

What are the differences between snapshots and images?

Why can't I delete a snapshot?

Do I need to shut down the CVM to roll back using a snapshot?

When I terminate a cloud disk, will the associated snapshots be deleted as well?

# 8. Feedback and Suggestion

If you have any doubts or suggestions when using Tencent Cloud CBS products and services, you can submit your feedback through the following channels. Dedicated personnel will contact you to solve your problems.



If you have any questions regarding the product documentation, such as links, content, or APIs, click **Send Feedback** on the right of the document page.

If you encounter any problems when using the product, contact online support for assistance.